


# Product: X-LINE SLIM UP&DOWN LED 3900/3900 PC/PLX E 24 840 LINE-S / L-1700mm S-1,5M Index: 19.4182.3321.24



### Description

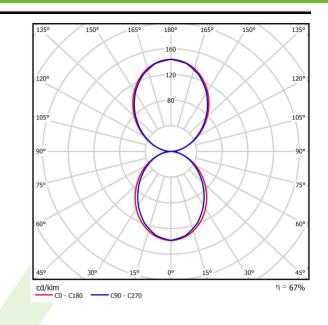
Luminaire for building long light lines made of aluminum profile. Its characteristic feature is the light distribution in the upper and lower half-space. Comparing to the traditional X-Line LED, size of the luminaire has been reduced, and all construction has been closed in a narrow 48 mm profile, which gives now a more elegant form of the product. The X-Line Slim uses a PC and Micro-PRM opal diffuser (intended only for the lower beam). All of this allows to manipulate light and create lighting systems, facilitating the creation of comfortable vision in the interiors and their aesthetic appearance. The X-Line Slim luminaire is designed for mounting on suspensions. LED sources distributing light in both the lower and upper half-space are connected into one circuit and use a common, single power supply. Power supply connection only via EL-marked luminaire.

Product information	Category Surface mounted luminaires		
	Family X-LINE SLIM UP		
	Name X-LINE SLIM UP&DOWN LED 3900/3900 PC/PLX E 24 840 LINE-S / L-1700mm S-1,5M		
	Index 19.4182.3321.24		
	CE		
Light and electrical data	Light source	LED	
	Luminous flux LED [lm]	7849	
	LED power [W]	38,6	
	Luminaire luminous flux [lm]	5242	
	Power of luminaire [W]	43,2	
	Luminaire's light efficiency [l	m/W] 121,3	
	Color of the light [K]	4000	
	CRI	>80	
	SDCM (LED sources)	3	
	Beam angle [°]	(C0-C180) / (C90-C270) - 96,4° / 90,2°	
	Protection against electric sl	hock I	
	Protection degree	IP40	
	Voltage	220240 V, 5060 Hz	
	Lifetime of LED sources [h]	100000 (1) / 147000 (2)	
	Lx/By	L80/B10 (1) / L70/B10 (2)	
	Operating temperature rang	je [°C] 5 ÷ 30	
	Driver	standard on/off (E)	
	Power factor $\cos \phi$	>0,95	
	Circuit load capacity	16 (B10), 26 (B16), 23 (C10), 37 (C16)	
Mechanical data	Assembly	surface mounted on slings	
	Material	aluminum	
	Color	anodised aluminum	
	Diffuser	PC/PLX (opalescent polycarbonate/PMMA opal) [up/down]	
	Impact resistant	IK04	
	Dimensione [mm]	1700 × 40 × 70	

Dimensions [mm]

1700 x 48 x 70

## A graph of light





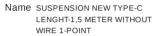


## Accessories

#### Index 6E1-500KWAN1P-3 Name SUSPENSION NEW TYPE-A 24 LENGHT 1,5M WIRE 3X 1-POINT



Index 6E1-9875-3-1,5







Index 6E1-8670-B-1,5

Name SUSPENSION NEW TYPE-E LENGHT-1,5 METER WITHOUT WIRE 1-POINT



Index 6E1-9875-4-1,5-3X

Name SUSPENSION NEW TYPE-D LENGHT-1,5 METER WIRE 3X 1-POINT

