

Product: X-LINE G/K LED 1950 PLX E 24 840 LINE-S / CONNECTOR TYPE-LC 600/300 Index: 19.4173.1121.24

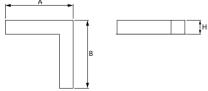


Description

The group of X-line luminaries is made of aluminum profile with opal diffuser or micro-prismatic diffuser. The luminaries may be joined with special connectors providing great freedom in arranging elements of the system and its functionality.

Product information	Category	Recessed luminaires	
	Family	X-LINE G/K LED CONNECTOR L	
	Name	X-LINE G/K LED 1950 PLX E 24 840 LI LC 600/300	NE-S / CONNECTOR TYPE-
	Index	19.4173.1121.24	
			IP20 IK Image: March and the
Light and electrical data	Light source LED Luminous flux LED [lm] 1964		
	LED pow		

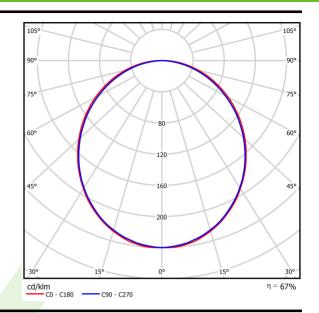
LED power [W]	10,3
Luminaire luminous flux [lm]	1309
Power of luminaire [W]	11,1
Luminaire's light efficiency [lm/W]	117,9
Color of the light [K]	4000
CRI	>80
SDCM (LED sources)	3
Beam angle [°]	(C0-C180) / (C90-C270) - 109° / 107,2°
Protection against electric shock	I
Protection degree	IP20/44
Voltage	220240 V, 5060 Hz
Lifetime of LED sources [h]	100000 (1) / 147000 (2)
Lx/By	L80/B10 (1) / L70/B50 (2)
Operating temperature range [°C]	5 ÷ 30
Driver	standard on/off (E)
Power factor cos φ	>0,95
Circuit load capacity	46 (B10), 74 (B16), 72 (C10), 115 (C16)
Assembly	mounted in plasterboard ceilings
Material	aluminum
Color	anodised aluminum



Assembly	mounted in plasterboard ceilings
Material	aluminum
Color	anodised aluminum
Diffuser	PLX (PMMA opal)
Impact resistant	IK04
Weight [kg]	2,01
Dimensions [mm]	603 x 323 x 134
Mounting hole [mm]	598 x 318 x 70



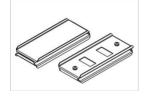
A graph of light



Accessories

Index OE1XLL-SLED

Name X-LINE Clamp for line luminaires



Luminous flux tolerance +/- 10%. Power tolerance +/- 10%. Technical data may be changed. Photos of the luminaires may differ from reality. Date of last update: 24-01-2023