


Product: X-LINE SLIM L-DOWN LED 5500 OPTICS-ASYM EDD 24 827-865 / L-1425MM S-1,5M TUNABLE WHITE Index: 19.4090.4753.24

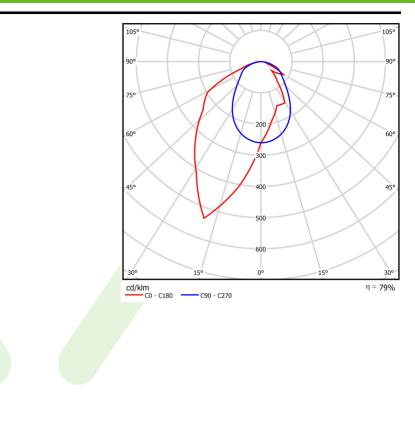


Description

The luminaire is made of aluminum profile. There is only lower half-space light distribution (L-DOWN). Comparing to the traditional X-Line LED, size of the luminaire has been reduced, and all construction has been closed in a narrow 48 mm profile, which gives now a more elegant form of the product. The X-Line Slim uses a PLX or Micro-PRM opal diffuser or lenses. All of this allows to manipulate light and create lighting systems, facilitating the creation of comfortable vision in the interiors and their aesthetic appearance. The X-Line Slim luminaire is designed for mounting on suspensions. The luminaire is equipped with LED modules adjusted to regulate the color temperature of light in the range from 2700 K to 6500 K.

Product information	Category Surface mounted luminaires	
	Family X-LINE SLIM LED	
	Name X-LINE SLIM L-DOWN LED 5500 OPTICS-ASYM EDD 24 827	-865 /
	L-1425MM S-1,5M TUNABLE WHITE	
	Index 19.4090.4753.24	
	$\overbrace{LED} \textcircled{} \fbox{} \fbox{} \textcircled{} \textcircled{} \r{} \r{\r} \r} \r$	
Light and electrical data	Light source LED	
	Luminous flux LED [lm] 5380÷5717 (2700÷6500 K)	
	LED power [W] 36	
	Luminaire luminous flux [lm] 4251÷4517 (2700÷6500 K)	
	Power of luminaire [W] 40	
	Luminaire's light efficiency [lm/W] 106÷113 (2700÷6500 K)	
	Color of the light [K] 2700 ÷ 6500	
	CRI >80	
	SDCM (LED sources) 3	
	Beam angle [°] asymmetric light distribution - Ima	x=-20°
	Protection against electric shock I	
	Protection degree IP40	
	Voltage 220240 V, 5060 Hz	
	Lifetime of LED sources [h] 50000	
	Lx/By L80/B10	
	Operating temperature range [°C] 5 ÷ 30	
	Driver DIM DALI (EDD)	
	Power factor cos φ >0,95	
	Circuit load capacity 17 (B10), 28 (B16), 26 (C10), 42 (C1	6)
Mechanical data	Assembly surface mounted on slings	
	Material aluminum	
	Color anodised aluminum	
	Diffuser OPTICS (optical system based on lens	ses)
	Impact resistant IK04	,
	Dimensions [mm] 1425 x 48 x 70	

A graph of light







Accessories

- Index 6E1-500KWANK-5
- Name SUSPENSION NEW TYPE-A+B 24 LENGHT 1,5M WIRE 5X SET




- Index 6E1-9875-4-1,5-5X
- Name SUSPENSION NEW TYPE-D LENGHT-1,5 METER WIRE 5X 1-POINT




Index 6E1-8670-B-1,5-5X
Name SUSPENSION NEW TYPE-F
LENGHT-1,5 METER WIRE 5X 1POINT



Index 6E1-9875-3-1,5 Name SUSPENSION NEW TYPE-C LENGHT-1,5 METER WITHOUT WIRE 1-POINT



- Index 6E1-8670-B-1,5
- Name SUSPENSION NEW TYPE-E LENGHT-1,5 METER WITHOUT WIRE 1-POINT



Index 6E1-500KWB24K-5

Name SUSPENSION NEW TYPE-A+E 24 LENGHT 1,5M WIRE 5X SET

