


Product: MATRIX LED UP&DOWN 2600/5200 PLX/MICRO-PRM E 21 840 LINE-EL / Z1,6 L-1200 Index: 19.3086.0007.21

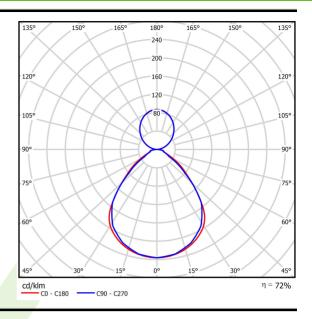


Description

We believe that the advantages of applying specific luminaries in public buildings depend mainly on their lighting properties. Their design should be simple and shouldn't capture attention. Lighting well designed builds friendly atmosphere, considers luminaries with high efficiency, gives comfort and creates most favourable conditions for people. Suspended, decorative luminary of indirect-direct light distribution. Is characterized by high lighting parameters and subtle construction. Casing of the luminary is made of powder-painted steel sheet. Grey is a standard colour of the luminary. Significant diversity of the value of luminous flux. Colour rendering index CRI: 80. The luminary perfectly matches interior design of representative facilities.

Product information	Category Surface mounted luminaires Family MATRIX LED UP&DOWN LINE		
		LINE-EL / Z1,6 L-1200	
	Index 19.3086.0007.2	21	
	Light and electrical data	Light source	LED
Luminous flux LED [lm]		7851	
LED power [W]		37,8	
Luminaire luminous flux [l		m] 5631	
Power of luminaire [W]		42,3	
Luminaire's light efficiency		y [lm/W] 133,1	
Color of the light [K]		4000	
CRI		>80	
SDCM (LED sources)		3	
Beam angle [°]		(C0-C180) / (C90-C270) - 89° / 89°	
Protection against electric		shock I	
Protection degree		IP20	
Voltage		220240 V, 5060 Hz	
Lifetime of LED sources [h] 100000 (1) / 147000 (2)	
Lx/By		L80/B10 (1) / L70/B50 (2)	
Operating temperature ra		unge [°C] 5 ÷ 30	
Driver		standard on/off (E)	
Power factor $\cos \phi$		>0,95	
Circuit load capacity		16 (B10), 26 (B16), 23 (C10), 37 (C16)	
lechanical data	Assembly	surface mounted on slings	
	Material	steel sheet	
	Color	RAL 9006 (gray, metallic, fine structure)	
	Diffuser	PLX/Micro-PRM (PMMA opal/micro-prismatic diffuser PMMA) [up/down]	
	Impact resistant	IK04	
	Weight [kg]	4,6	
	Dimensions [mm]		

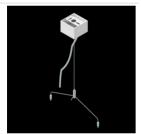
A graph of light



Accessories

Index 6E1-500KW211P-3Y





Index 6E1-500KW211P-BY

Name SUSPENSION NEW TYPE-H 21 LENGHT 1,5M WITHOUT WIRE 1-POINT TYPE-Y

