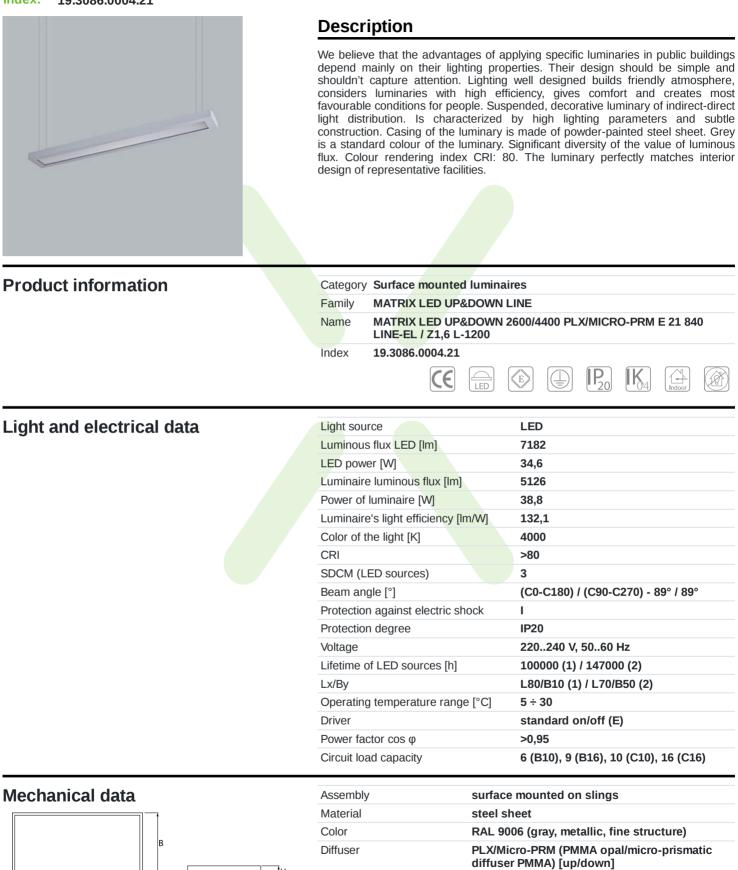


Product: MATRIX LED UP&DOWN 2600/4400 PLX/MICRO-PRM E 21 840 LINE-EL / Z1,6 L-1200 Index: 19.3086.0004.21



Weight [kg]

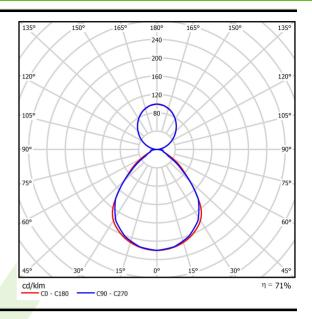
Dimensions [mm]

Voltage		220240 V, 5060 Hz	
Lifetime of LED sources	[h]	100000 (1) / 147000 (2)	
Lx/By		L80/B10 (1) / L70/B50 (2)	
Operating temperature range [°C]		5 ÷ 30	
Driver		standard on/off (E)	
Power factor $\cos \phi$		>0,95	
Circuit load capacity		6 (B10), 9 (B16), 10 (C10), 16 (C16)	
Assembly	surfac	surface mounted on slings	
Material	steel s		
Material Color	steel s		
	steel s RAL 90 PLX/M	sheet	

4,6

1245 x 160 x 62

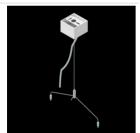
A graph of light



Accessories

Index 6E1-500KW211P-3Y





Index 6E1-500KW211P-BY

Name SUSPENSION NEW TYPE-H 21 LENGHT 1,5M WITHOUT WIRE 1-POINT TYPE-Y

