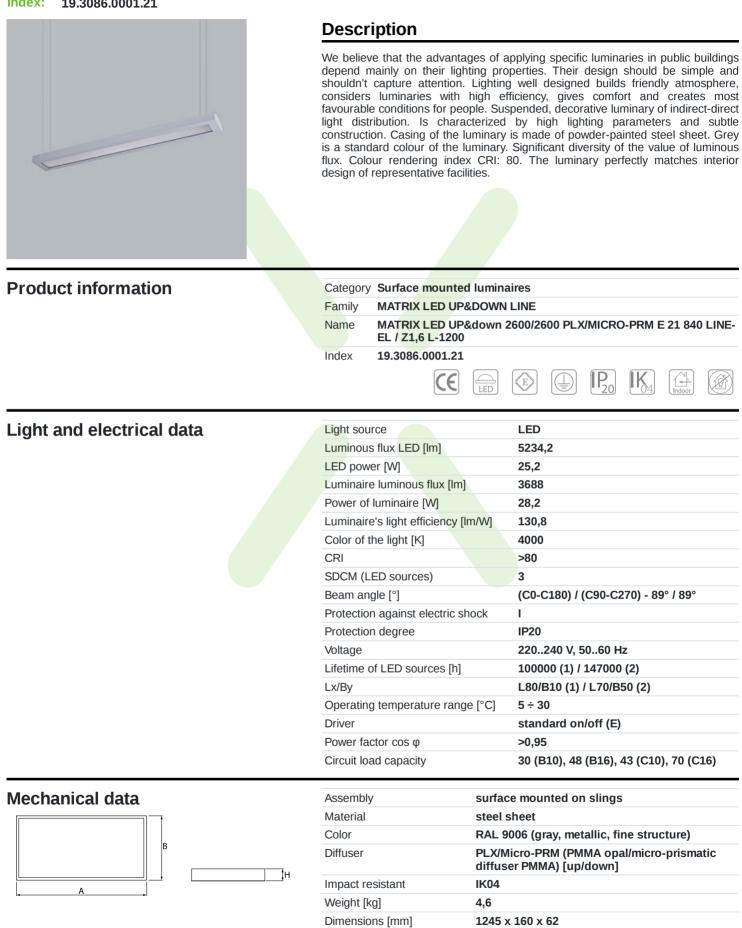
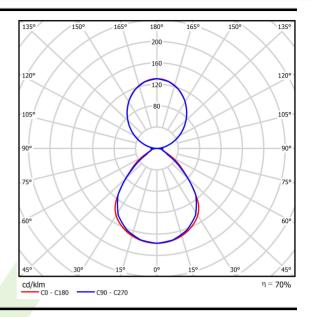


Product: MATRIX LED UP&down 2600/2600 PLX/MICRO-PRM E 21 840 LINE-EL / Z1,6 L-1200 Index: 19.3086.0001.21



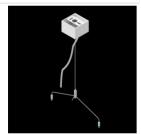
A graph of light



Accessories

Index 6E1-500KW211P-3Y





Index 6E1-500KW211P-BY

Name SUSPENSION NEW TYPE-H 21 LENGHT 1,5M WITHOUT WIRE 1-POINT TYPE-Y

