

Product: NEPTUN INDUSTRY LED 8000 PC-T OPTICS-O E IP66 21 840 / 1163X115X110MM ZASILANIE PRZELOTOWE

16A

Index: 19.4343.E121.21



Description

Tightly-closed ceiling luminaries with highly efficient LED light sources, ensuring additional protection against solid body penetration and jet of water from all directions. Perfect to be installed in moist and dusty rooms. The luminary is characterized by compact size and unbelievably simple and quick way to install comparing with similar products. The color temperature for applied LED light sources is 3000/4000 K. Color rendering index Ra>80. Luminaire designed for industrial facilities. Optical system based on lenses. Luminaire clips made of steel.

Product information

Category Industrial luminaires **NEPTUN INDUSTRY LED OPTICS** Family NEPTUN INDUSTRY LED 8000 PC-T OPTICS-O E IP66 21 840 / Name 1163X115X110MM ZASILANIE PRZELOTOWE 16A 19.4343.E121.21 Index











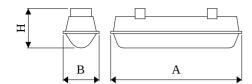


Light and electrical data

Light sourceLEDLuminous flux LED [Im]8524LED power [W]40,8Luminaire luminous flux [Im]7236,6Power of luminaire [W]46,4Luminaire's light efficiency [Im/W]156Color of the light [K]4000CRI>80SDCM (LED sources)3Beam angle [°](C0-C180) / (C90-C270) - 45° / 91,6Photobiological risk class (IEC/EN 62471)RG0Protection against electric shockIProtection degreeIP66Voltage220240 V, 5060 HzLifetime of LED sources [h]90000Lx/ByL80/B10Operating temperature range [°C]-25 ÷ 35Driverstandard on/off (E)Power factor cos φ>0,95Circuit load capacity15 (B10), 25 (B16), 24 (C10), 38 (C16)		
LED power [W] 40,8 Luminaire luminous flux [Im] 7236,6 Power of luminaire [W] 46,4 Luminaire's light efficiency [Im/W] 156 Color of the light [K] 4000 CRI >80 SDCM (LED sources) 3 Beam angle [°] (C0-C180) / (C90-C270) - 45° / 91,6 Photobiological risk class (IEC/EN 62471) RG0 Protection against electric shock I Protection degree IP66 Voltage 220240 V, 5060 Hz Lifetime of LED sources [h] 90000 Lx/By L80/B10 Operating temperature range [°C] -25 ÷ 35 Driver standard on/off (E) Power factor cos φ >0,95 Circuit load capacity 15 (B10), 25 (B16), 24 (C10), 38	Light source	LED
Luminaire luminous flux [lm] 7236,6 Power of luminaire [W] 46,4 Luminaire's light efficiency [lm/W] 156 Color of the light [K] 4000 CRI >80 SDCM (LED sources) 3 Beam angle [°] (C0-C180) / (C90-C270) - 45° / 91,6 Photobiological risk class (IEC/EN 62471) Protection against electric shock I Protection degree IP66 Voltage 220240 V, 5060 Hz Lifetime of LED sources [h] 90000 Lx/By L80/B10 Operating temperature range [°C] -25 ÷ 35 Driver standard on/off (E) Power factor $\cos \varphi$ >0,95 Circuit load capacity 15 (B10), 25 (B16), 24 (C10), 38	Luminous flux LED [lm]	8524
Power of luminaire [W]46,4Luminaire's light efficiency [lm/W]156Color of the light [K]4000CRI>80SDCM (LED sources)3Beam angle [°](C0-C180) / (C90-C270) - 45° / 91,6Photobiological risk class (IEC/EN 62471)RG0Protection against electric shockIProtection degreeIP66Voltage220240 V, 5060 HzLifetime of LED sources [h]90000Lx/ByL80/B10Operating temperature range [°C]-25 ÷ 35Driverstandard on/off (E)Power factor $\cos \varphi$ >0,95Circuit load capacity15 (B10), 25 (B16), 24 (C10), 38	LED power [W]	40,8
Luminaire's light efficiency [lm/W] 156 Color of the light [K] 4000 CRI >80 SDCM (LED sources) 3 Beam angle [°] (C0-C180) / (C90-C270) - 45° / 91,6 Photobiological risk class (IEC/EN 62471) Protection against electric shock I Protection degree IP66 Voltage 220240 V, 5060 Hz Lifetime of LED sources [h] 90000 Lx/By L80/B10 Operating temperature range [°C] -25 ÷ 35 Driver standard on/off (E) Power factor $\cos \varphi$ >0,95 Circuit load capacity 15 (B10), 25 (B16), 24 (C10), 38	Luminaire luminous flux [lm]	7236,6
Color of the light [K] 4000 CRI >80 SDCM (LED sources) 3 Beam angle [°] (C0-C180) / (C90-C270) - 45° / 91,6 Photobiological risk class (IEC/EN 62471) RG0 Protection against electric shock I Protection degree IP66 Voltage 220240 V, 5060 Hz Lifetime of LED sources [h] 90000 Lx/By L80/B10 Operating temperature range [°C] -25 ÷ 35 Driver standard on/off (E) Power factor cos φ >0,95 Circuit load capacity 15 (B10), 25 (B16), 24 (C10), 38	Power of luminaire [W]	46,4
CRI >80 SDCM (LED sources) 3 Beam angle [°] (C0-C180) / (C90-C270) - 45° / 91,6 Photobiological risk class (IEC/EN 62471) Protection against electric shock I Protection degree IP66 Voltage 220240 V, 5060 Hz Lifetime of LED sources [h] 90000 Lx/By L80/B10 Operating temperature range [°C] -25 ÷ 35 Driver standard on/off (E) Power factor $\cos \varphi$ >0,95 Circuit load capacity 15 (B10), 25 (B16), 24 (C10), 38	Luminaire's light efficiency [lm/W]	156
SDCM (LED sources) Beam angle [°] Photobiological risk class (IEC/EN 62471) Protection against electric shock Protection degree Voltage Lifetime of LED sources [h] Departing temperature range [°C] Power factor $\cos \varphi$ Circuit load capacity 3 (C0-C180) / (C90-C270) - 45° / 91,6 RG0 RG0 RG0 PRG0 PRG0 PRG0 RG0	Color of the light [K]	4000
Beam angle [°](C0-C180) / (C90-C270) - 45° / 91,6Photobiological risk class (IEC/EN 62471)RG0Protection against electric shockIProtection degreeIP66Voltage220240 V, 5060 HzLifetime of LED sources [h]90000Lx/ByL80/B10Operating temperature range [°C]-25 ÷ 35Driverstandard on/off (E)Power factor $\cos \varphi$ >0,95Circuit load capacity15 (B10), 25 (B16), 24 (C10), 38	CRI	>80
Photobiological risk class (IEC/EN 62471) Protection against electric shock Protection degree IP66 Voltage 220240 V, 5060 Hz Lifetime of LED sources [h] Lx/By $L80/B10$ Operating temperature range [°C] Driver standard on/off (E) Power factor $cos \phi$ Circuit load capacity RG0 RG0 RG0 RG0 RG0 1 Po66 220240 V, 5060 Hz 220240 V, 5060 Hz 190000 L80/B10 -25 ÷ 35 Driver standard on/off (E)	SDCM (LED sources)	3
Protection against electric shock I Protection degree IP66 Voltage 220240 V, 5060 Hz Lifetime of LED sources [h] 90000 Lx/By L80/B10 Operating temperature range [°C] -25 ÷ 35 Driver standard on/off (E) Power factor $\cos \varphi$ >0,95 Circuit load capacity 15 (B10), 25 (B16), 24 (C10), 38	Beam angle [°]	(C0-C180) / (C90-C270) - 45° / 91,6°
Protection degree IP66 Voltage 220240 V, 5060 Hz Lifetime of LED sources [h] 90000 Lx/By L80/B10 Operating temperature range [°C] -25 ÷ 35 Driver standard on/off (E) Power factor $\cos \varphi$ >0,95 Circuit load capacity 15 (B10), 25 (B16), 24 (C10), 38	•	RG0
Voltage 220240 V, 5060 Hz Lifetime of LED sources [h] 90000 Lx/By L80/B10 Operating temperature range [°C] -25 ÷ 35 Driver standard on/off (E) Power factor $\cos \varphi$ >0,95 Circuit load capacity 15 (B10), 25 (B16), 24 (C10), 38	Protection against electric shock	I
Lifetime of LED sources [h] 90000 Lx/By L80/B10 Operating temperature range [°C] -25 ÷ 35 Driver standard on/off (E) Power factor $\cos \varphi$ >0,95 Circuit load capacity 15 (B10), 25 (B16), 24 (C10), 38	Protection degree	IP66
Lx/ByL80/B10Operating temperature range [°C]-25 ÷ 35Driverstandard on/off (E)Power factor $\cos φ$ >0,95Circuit load capacity15 (B10), 25 (B16), 24 (C10), 38	Voltage	220240 V, 5060 Hz
Operating temperature range [°C] $-25 \div 35$ Driver $standard on/off (E)$ Power factor $\cos \varphi$ >0,95 Circuit load capacity 15 (B10), 25 (B16), 24 (C10), 38	Lifetime of LED sources [h]	90000
Driverstandard on/off (E)Power factor $cos φ$ >0,95Circuit load capacity15 (B10), 25 (B16), 24 (C10), 38	Lx/By	L80/B10
Power factor $cos φ$ >0,95 Circuit load capacity 15 (B10), 25 (B16), 24 (C10), 38	Operating temperature range [°C]	-25 ÷ 35
Circuit load capacity 15 (B10), 25 (B16), 24 (C10), 38	Driver	standard on/off (E)
	Power factor cos φ	>0,95
	Circuit load capacity	

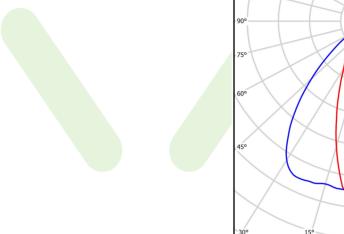


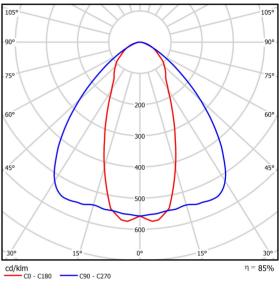
Mechanical data



Assembly	directly mounted to ceiling construction or surface mounted on slings
Material	polycarbonate
Color	RAL 9006 (grey)
Diffuser	PC-T (transparent polycarbonate)
Impact resistant	IK10
Dimensions [mm]	1163 x 115 x 110

A graph of light





- C90 - C270