

Product: X-LINE SLIM UP&DOWN LED 3900/3900 PC/PLX EDD 21 840 LINE-1S / L-1684MM S-1,5M Index: 19.4182.3323.21



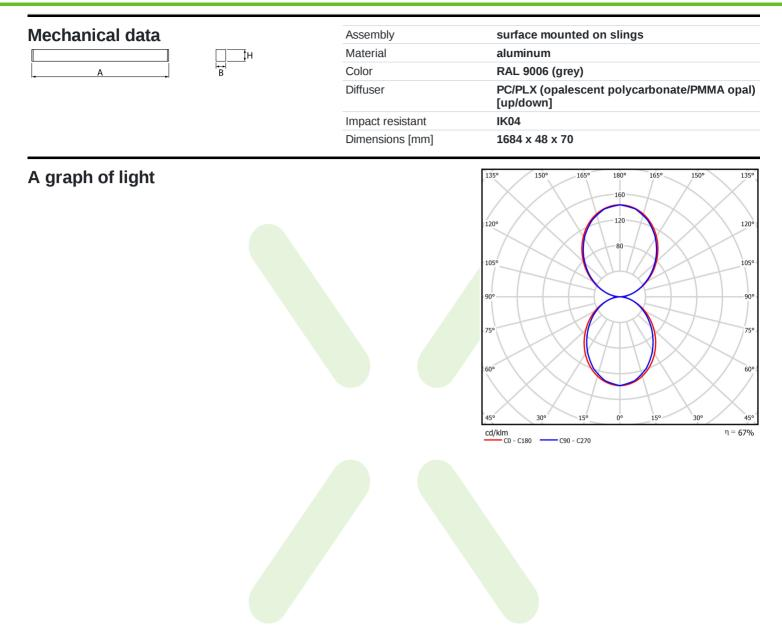
Description

Luminaire for building long light lines made of aluminum profile. Its characteristic feature is the light distribution in the upper and lower half-space. Comparing to the traditional X-Line LED, size of the luminaire has been reduced, and all construction has been closed in a narrow 48 mm profile, which gives now a more elegant form of the product. The X-Line Slim uses a PC and Micro-PRM opal diffuser (intended only for the lower beam). All of this allows to manipulate light and create lighting systems, facilitating the creation of comfortable vision in the interiors and their aesthetic appearance. The X-Line Slim luminaire is designed for mounting on suspensions. LED sources distributing light in both the lower and upper half-space are connected into one circuit and use a common, single power supply. Power supply connection only via EL-marked luminaire.

Product	inform	ation

Product information	Category Surface mounted luminaires	
	Family X-LINE SLIM UP&DOWN LED LINE	
	Name X-LINE SLIM UP&DOWN 1S / L-1684MM S-1,5M	LED 3900/3900 PC/PLX EDD 21 840 LINE-
	Index 19.4182.3323.21	
		$\textcircled{E} \qquad \textcircled{P}_{40} \qquad \swarrow \qquad \swarrow \qquad \swarrow \qquad \swarrow$
Light and electrical data	Light source	LED
	Luminous flux LED [lm]	8016
	LED power [W]	37,2
	Luminaire luminous flux [lm]	5370,7
	Power of luminaire [W]	42,3
	Luminaire's light efficiency [lm/W]	127
	Color of the light [K]	4000
	CRI	>80
	SDCM (LED sources)	3
	Beam angle [°]	(C0-C180) / (C90-C270) - 96,4° / 90,2°
	Photobiological risk class (IEC/EN 62471)	RG0
	Protection against electric shock	I
	Protection degree	IP40
	Voltage	220240 V, 5060 Hz
	Lifetime of LED sources [h]	100000
	Lx/By	L80/B10
	Operating temperature range [°C]	5 ÷ 35
	Driver	DIM DALI (EDD)
	Power factor $\cos \phi$	>0,95
	Circuit load capacity	14 (B10), 23 (B16), 22 (C10), 35 (C16)








Accessories

Index 6E1-500KWAN1P-5 Name SUSPENSION NEW TYPE-A 24 LENGHT 1,5M WIRE 5X 1-POINT



Index 6E1-9875-3-1,5


Name SUSPENSION NEW TYPE-C LENGHT-1,5 METER WITHOUT WIRE 1-POINT

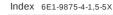




Index 19.3272.1205.00

Name SUSPENSION NEW TYPE-E LENGHT-1,5 METER WITHOUT WIRE 1-POINT





Name SUSPENSION NEW TYPE-D LENGHT-1,5 METER WIRE 5X 1-POINT

