

### Product: X-LINE SLIM UP&DOWN LED 7800/7800 PC/PLX EDD 24 840 LINE-S / L-3395mm S-1,5M Index: 19.4182.5323.24



## Description

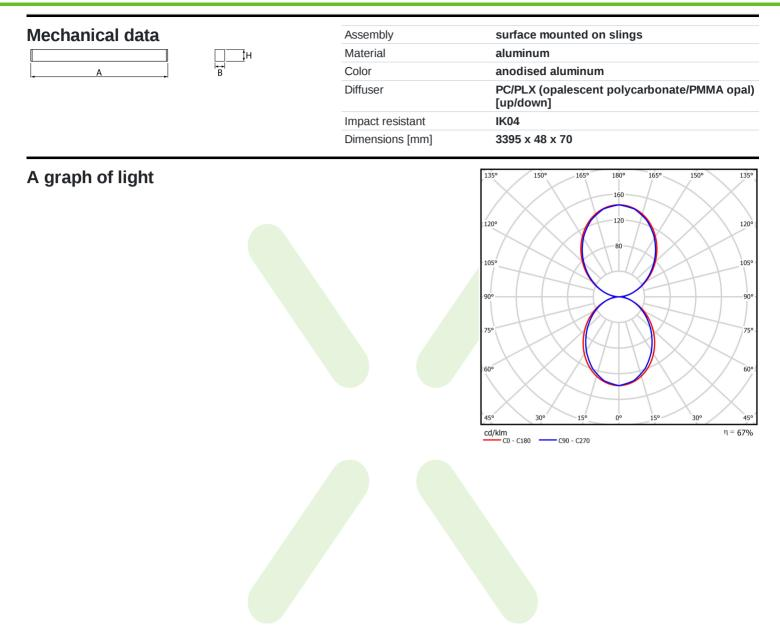
Luminaire for building long light lines made of aluminum profile. Its characteristic feature is the light distribution in the upper and lower half-space. Comparing to the traditional X-Line LED, size of the luminaire has been reduced, and all construction has been closed in a narrow 48 mm profile, which gives now a more elegant form of the product. The X-Line Slim uses a PC and Micro-PRM opal diffuser (intended only for the lower beam). All of this allows to manipulate light and create lighting systems, facilitating the creation of comfortable vision in the interiors and their aesthetic appearance. The X-Line Slim luminaire is designed for mounting on suspensions. LED sources distributing light in both the lower and upper half-space are connected into one circuit and use a common, single power supply. Power supply connection only via EL-marked luminaire.

| Product information | Product | inform | ation |
|---------------------|---------|--------|-------|
|---------------------|---------|--------|-------|

Light and

| nformation      | Category Surface mounted luminaires                          |                                     |  |  |  |
|-----------------|--|-------------------------------------|--|--|--|
|                 | Family X-LINE SLIM UP&DOWN LED LINE                          | Family X-LINE SLIM UP&DOWN LED LINE |  |  |  |
|                 | Name X-LINE SLIM UP&DOWN LED 7800/780<br>S / L-3395mm S-1,5M |                                     |  |  |  |
|                 | Index 19.4182.5323.24  |                                     |  |  |  |
|                 |  |                                     |  |  |  |
| electrical data | Light source LED   |                                     |  |  |  |
|                 | Luminous flux LED [lm] 15697                                 |                                     |  |  |  |
|                 | LED power [W] 77,3   |                                     |  |  |  |
|                 | Luminaire luminous flux [lm] 10482                           |                                     |  |  |  |
|                 | Power of luminaire [W] 86,6                                  |                                     |  |  |  |
|                 | Luminaire's light efficiency [lm/W] 121                      |                                     |  |  |  |
|                 | Color of the light [K] 4000                                  |                                     |  |  |  |
|                 | CRI >80  |                                     |  |  |  |
|                 | SDCM (LED sources) 3   |                                     |  |  |  |
|                 | Beam angle [°] (C0-C18                                       | 0) / (C90-C270) - 96,4° / 90,2°     |  |  |  |
|                 | Photobiological risk class (IEC/EN RG0 62471)                |                                     |  |  |  |
|                 | Protection against electric shock                            |                                     |  |  |  |
|                 | Protection degree IP40                                       |                                     |  |  |  |
|                 | Voltage <b>220240</b>  | V, 5060 Hz                          |  |  |  |
|                 | Lifetime of LED sources [h] 100000                           |                                     |  |  |  |
|                 | Lx/By <b>L80/B10</b>   |                                     |  |  |  |
|                 | Operating temperature range [°C] 5 ÷ 35                      |                                     |  |  |  |
|                 | Driver DIM DAL   | .I (EDD)                            |  |  |  |
|                 | Power factor cos φ >0,95                                     |                                     |  |  |  |
|                 | Circuit load capacity 14 (B10)<br>(C16)                      | , 23 (B16), 22 (C10), 35            |  |  |  |








# Accessories

#### Index 6E1-500KWAN1P-5 Name SUSPENSION NEW TYPE-A 24 LENGHT 1,5M WIRE 5X 1-POINT



Index 6E1-9875-3-1,5

#### Name SUSPENSION NEW TYPE-C LENGHT-1,5 METER WITHOUT WIRE 1-POINT

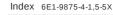




Index 19.3272.1205.00

Name SUSPENSION NEW TYPE-E LENGHT-1,5 METER WITHOUT WIRE 1-POINT





Name SUSPENSION NEW TYPE-D LENGHT-1,5 METER WIRE 5X 1-POINT



