


Product: X-LINE SLIM UP&DOWN LED 2750/5500 PC/OPTICS-WIDE E 04 840 / L-1425MM S-1,5M Index: 19.4181.3221.04

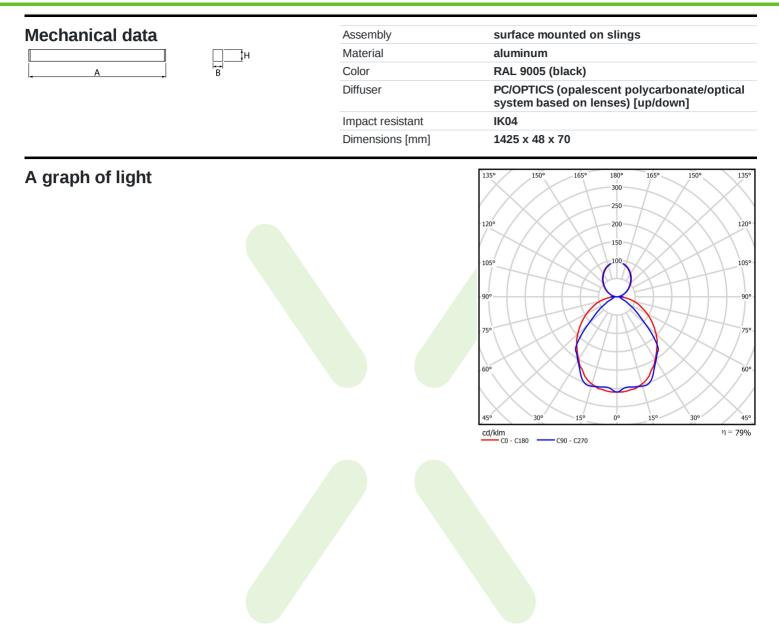


Description

The luminaire is made of aluminum profile. Its characteristic feature is the light distribution in the upper and lower half-space. Comparing to the traditional X-Line LED, size of the luminaire has been reduced, and all construction has been closed in a narrow 48 mm profile, which gives now a more elegant form of the product. The X-Line Slim uses a PC and Micro-PRM opal diffuser (intended only for the lower beam) or PC and lenses (intended only for the lower beam). All of this allows to manipulate light and create lighting systems, facilitating the creation of comfortable vision in the interiors and their aesthetic appearance. The X-Line Slim luminaire is designed for mounting on suspensions. LED sources distributing light in both the lower and upper half-space are connected into one circuit and use a common, single power supply.

Product information	Category Surface mounted luminaires		
	Family X-LINE SLIM UP&DOWN LED		
	Name X-LINE SLIM UP&DOWN LED 2750/5500 PC/OPT / L-1425MM S-1,5M	ICS-WIDE E 04 840	
	Index 19.4181.3221.04		
	EAN 5902107566333		
		Ka Indoor	
Light and electrical data	Light source LED		
	Luminous flux LED [Im] 8805		
	LED power [W] 40,5		
	Luminaire luminous flux [lm] 6956		
	Power of luminaire [W] 46		
	Luminaire's light efficiency [lm/W] 151,2		
	Color of the light [K] 4000		
	CRI >80		
	SDCM (LED sources) 3		
	Beam angle [°] (C0-C180) / (C90-C 88,4°	270) - 101,8° /	
	Photobiological risk class (IEC/EN RG0 62471)		
	Protection against electric shock		
	Protection degree IP40		
	Voltage 220240 V, 5060	Hz	
	Lifetime of LED sources [h] 100000		
	Lx/By L80/B10		
	Operating temperature range [°C] 5 ÷ 35		
	Driver standard on/off (E	.)	
	Power factor cos φ >0,95		
	Circuit load capacity 8 (B10), 13 (B16),	11 (C10), 18 (C16)	







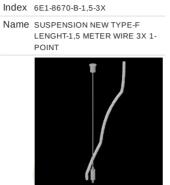
Accessories

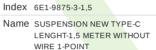
- Index 6E1-500KW04K-3
- Name SUSPENSION NEW TYPE-A+B 04 LENGHT 1,5M WIRE 3X SET



- Index 6E1-9875-4-1,5-3X
- Name SUSPENSION NEW TYPE-D LENGHT-1,5 METER WIRE 3X 1-POINT









- Index 19.3272.1205.00
- Name SUSPENSION NEW TYPE-E
- LENGHT-1,5 METER WITHOUT WIRE 1-POINT



- Index 6E1-500KWB04K-3
- Name SUSPENSION NEW TYPE-A+E 04 LENGHT 1,5M WIRE 3X SET

