


## Product: X-LINE SLIM UP&DOWN LED 2600/2600 PC/OPTICS-ASYM EDD 34 840 / L-1144MM S-1,5M Index: 19.4181.2123.34

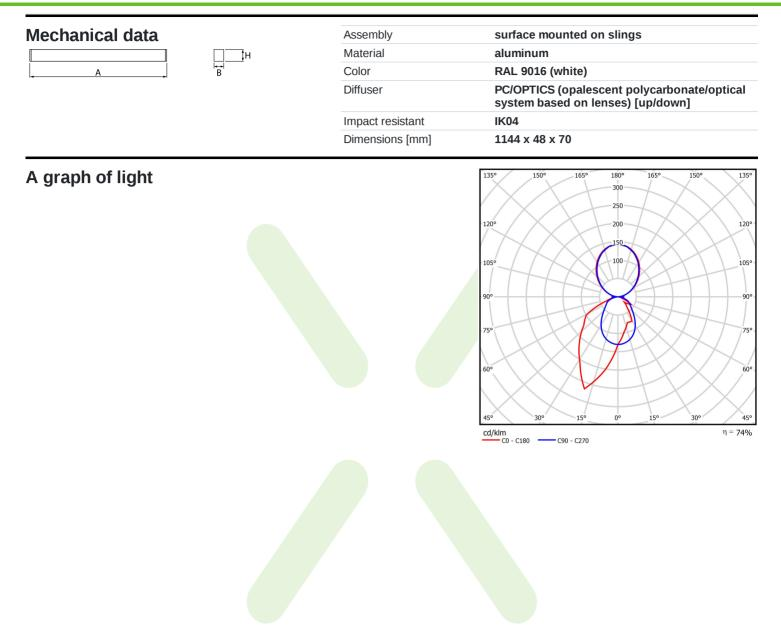


## Description

The luminaire is made of aluminum profile. Its characteristic feature is the light distribution in the upper and lower half-space. Comparing to the traditional X-Line LED, size of the luminaire has been reduced, and all construction has been closed in a narrow 48 mm profile, which gives now a more elegant form of the product. The X-Line Slim uses a PC and Micro-PRM opal diffuser (intended only for the lower beam) or PC and lenses (intended only for the lower beam). All of this allows to manipulate light and create lighting systems, facilitating the creation of comfortable vision in the interiors and their aesthetic appearance. The X-Line Slim luminaire is designed for mounting on suspensions. LED sources distributing light in both the lower and upper half-space are connected into one circuit and use a common, single power supply.

Product information	Category Surface mounted luminaires
	Family X-LINE SLIM UP&DOWN LED
	Name X-LINE SLIM UP&DOWN LED 2600/2600 PC/OPTICS-ASYM EDD 34 840 / L-1144MM S-1,5M
	Index 19.4181.2123.34
	EAN 5902107564834
	$\overbrace{LED} \textcircled{\begin{tabular}{c}{c}{c}{c}{c}{c}{c}{c}{c}{c}{c}{c}{c}$
Light and electrical data	Light source LED
	Luminous flux LED [Im] 5344
	LED power [W] 24,8
	Luminaire luminous flux [lm] 3954,6
	Power of luminaire [W] 28,2
	Luminaire's light efficiency [lm/W] 140,2
	Color of the light [K] 4000
	CRI >80
	SDCM (LED sources) 3
	Beam angle [°] asymmetric light distribution - Imax=-20°
	Photobiological risk class (IEC/EN <b>RG0</b> 62471)
	Protection against electric shock
	Protection degree IP40
	Voltage 220240 V, 5060 Hz
	Lifetime of LED sources [h] 100000
	Lx/By <b>L80/B10</b>
	Operating temperature range [°C] 5 ÷ 35
	Driver DIM DALI (EDD)
	Power factor cos φ <b>&gt;0,95</b>
	Circuit load capacity <b>17 (B10), 28 (B16), 26 (C10), 41 (C16)</b>









## Accessories


- Index 6E1-500KW34K-5
- Name SUSPENSION NEW TYPE-A+B 34 LENGHT 1,5M WIRE 5X SET



- Index 6E1-9875-4-1,5-5X
- Name SUSPENSION NEW TYPE-D LENGHT-1,5 METER WIRE 5X 1-POINT







Name SUSPENSION NEW TYPE-C LENGHT-1,5 METER WITHOUT WIRE 1-POINT



Name SUSPENSION NEW TYPE-E LENGHT-1,5 METER WITHOUT WIRE 1-POINT

Index 19.3272.1205.00

- Index 6E1-500KWB24K-5
- Name SUSPENSION NEW TYPE-A+E 24 LENGHT 1,5M WIRE 5X SET

