

Product: X-LINE SLIM UP&DOWN LED 4400/8800 PC/MICRO-PRM EDD 34 830 / L-2258mm S-1,5M Index: 19.4180.4113.34



Description

The luminaire is made of aluminum profile. Its characteristic feature is the light distribution in the upper and lower half-space. Comparing to the traditional X-Line LED, size of the luminaire has been reduced, and all construction has been closed in a narrow 48 mm profile, which gives now a more elegant form of the product. The X-Line Slim uses a PC and Micro-PRM opal diffuser (intended only for the lower beam) or PC and lenses (intended only for the lower beam). All of this allows to manipulate light and create lighting systems, facilitating the creation of comfortable vision in the interiors and their aesthetic appearance. The X-Line Slim luminaire is designed for mounting on suspensions. LED sources distributing light in both the lower and upper half-space are connected into one circuit and use a common, single power supply.

Product information	Category Surface mounted luminaires
	Family X-LINE SLIM UP&DOWN LED
	Name X-LINE SLIM UP&DOWN LED 4400/8800 PC/MICRO-PRM EDD 34 830 / L-2258mm S-1,5M
	Index 19.4180.4113.34
	EAN 5902107567897
	$\begin{array}{c} \hline \\ \hline $
Light and electrical data	Light source LED
	Luminous flux LED [lm] 13384
	LED power [W] 64,8
	Luminaire luminous flux [Im] 9636,5
	Power of luminaire [W] 73,6
	Luminaire's light efficiency [Im/W] 130,9
	Color of the light [K] 3000
	CRI >80
	SDCM (LED sources) 3
	Beam angle [°] (C0-C180) / (C90-C270) - 88,4° / 86
	Photobiological risk class (IEC/EN RG0 62471)
	Protection against electric shock
	Protection degree IP40
	Voltage 220240 V, 5060 Hz
	Lifetime of LED sources [h] 100000
	Lx/By L80/B10
	Operating temperature range [°C] 5 ÷ 35
	Driver DIM DALI (EDD)
	Power factor $\cos \varphi$ >0,95
	Circuit load capacity 14 (B10), 23 (B16), 22 (C10), 35 (C16)



Mechanical data		Assembly	surface mounted on slings
	[]‡н	Material	aluminum
	l+→l B	Color	RAL 9016 (white)
		Diffuser	PC/Micro-PRM (opalescent polycarbonate/micro-prismatic diffuser PMMA) [up/down]
		Impact resistant	IK04
		Dimensions [mm]	2258 x 48 x 70
A graph of light			135° 150° 165° 180° 165° 150° 135° 120° 160 120° 160 120° 105° 105° 105° 90° 160 120° 160 105° 105° 105° 105° 90° 160 120° 160 105° 105° 105° 105° 90° 105° 160 100° 100° 105° 105° 105° 90° 105° 100° 100° 100° 100° 100° 100° 90° 105° 100° 100° 100° 100° 100° 100° 105° 100° 15° 00° 15° 30° 45° 105° 00° 15° 00° 15° 30° 45° 105° 00° 00° 15° 15° 30° 45° 105° 00° 00° 15° 15° 15° 15° 15° 105° 00° 00° 15° 15° 15° 15° 15° 15°





Accessories


- Index 6E1-500KW34K-5
- Name SUSPENSION NEW TYPE-A+B 34 LENGHT 1,5M WIRE 5X SET



- Index 6E1-9875-4-1,5-5X
- Name SUSPENSION NEW TYPE-D LENGHT-1,5 METER WIRE 5X 1-POINT







Name SUSPENSION NEW TYPE-C LENGHT-1,5 METER WITHOUT WIRE 1-POINT



Name SUSPENSION NEW TYPE-E LENGHT-1,5 METER WITHOUT WIRE 1-POINT

Index 19.3272.1205.00

- Index 6E1-500KWB24K-5
- Name SUSPENSION NEW TYPE-A+E 24 LENGHT 1,5M WIRE 5X SET

