

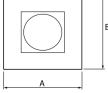
Product: BERYL NEW LED K-2 3600 E IP20/44 33 840 Index: 19.4030.4221.33

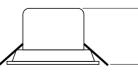


Description

Aluminum cast housing. This technology significantly increases possibility of application of particular luminaire due to lower ceiling load since additional cooling radiator is not required. Beryl New LED K has higher efficiency and efficiency than the previous version. Luminaire is dedicated for prestigious interiors such as hotels, banks and offices of higher standard. Owing to the newest components and renowned producers of LEDs applied it was possible to build such luminaires which save energy consumption comparing with traditional solutions. The luminaire has the ability to adjust the optics in two planes (in the vertical axis by 359° and to the left and right 15°). Note: the color of the frame and housing has a slightly different shade than the color of the inner reflector cover.

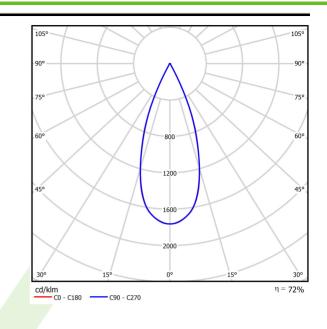
Product information	Category Recessed	Iuminaires
	Family BERYL N	EW LED K
		EW LED K-2 3600 E IP20/44 33 840
	Index 19.4030.4	221.33
	EAN 59021071	90125
Light and electrical data	Light source	LED
	Luminous flux LED [Im]	4305
	LED power [W]	22,5
	Luminaire luminous flux [lm] 3110
	Power of luminaire [W]	25,5
	Luminaire's light efficienc	y [lm/W] 122
	Color of the light [K]	4000
	CRI	80
	SDCM (LED sources)	2
	Beam angle [°]	(C0-C180) / (C90-C270) - 39° / 39,2°
	Protection against electri	c shock II
	Protection degree	IP20/44
	Voltage	220240 V, 5060 Hz
	Lifetime of LED sources [[h] 86000 (1) / 100000 (2) / 100000 (3)
	Lx/By	L90/B10 (1) / L80/B10 (2) / L70/B10 (3)
	Operating temperature ra	ange [°C] 5 ÷ 30
	Driver	standard on/off (E)
	Power factor $\cos \phi$	>0,95
	Circuit load capacity	39 (B10), 62 (B16), 65 (C10), 104 (C16)
Mechanical data	Assembly	mounted in module ceilings, as well as plasterboard ceilings
	Material	aluminum
	Color	RAL 9010 (white)





Assembly	mounted in module ceilings, as well as plasterboard ceilings
Material	aluminum
Color	RAL 9010 (white)
Diffuser	transparent glass
Impact resistant	IK04
Weight [kg]	1,05
Dimensions [mm]	160 x 160 x 136
Mounting hole [mm]	148 x 148

A graph of light





Luminous flux tolerance +/- 10%. Power tolerance +/- 10%. Technical data may be changed. Photos of the luminaires may differ from reality. Date of last update: 09-09-2025