


Product: X-LINE SLIM L-DOWN LED 3250 OPTICS-WIDE E 24 840 / L-1425MM S-1,5M Index: 19.4090.2421.24



Description

The luminaire is made of aluminum profile. There is only lower half-space light distribution (L-DOWN). Comparing to the traditional X-Line LED, size of the luminaire has been reduced, and all construction has been closed in a narrow 48 mm profile, which gives now a more elegant form of the product. The X-Line Slim uses a PLX or Micro-PRM opal diffuser or lenses. All of this allows to manipulate light and create lighting systems, facilitating the creation of comfortable vision in the interiors and their aesthetic appearance. The X-Line Slim luminaire is designed for mounting on suspensions.

Product information	Category Surface mounted luminaires		
	Family X-LINE SLIM LED		
	Name X-LINE SLIM L-DOWN LED 3250 OPTICS-WIDE E 24 840 / L- 1425MM S-1,5M		
	Index 19.4090.2421.24		
	EAN 5902107292300		
	$\overbrace{LED} \textcircled{\mathbb{E}} \mathbb{E} \textcircled{\mathbb{E}} \mathbb{E} \textcircled{\mathbb{E}} \mathbb{E} \textcircled{\mathbb{E}} \mathbb{E} \textcircled{\mathbb{E}} \mathbb{E} \mathbb{E} \mathbb{E} \mathbb{E} \mathbb{E} \mathbb{E} E$	Ø	
Light and electrical data	Light source LED		
	Luminous flux LED [Im] 3340		
	LED power [W] 15,5		
	Luminaire luminous flux [Im] 2772,2		
	Power of luminaire [W] 17,6		
	Luminaire's light efficiency [lm/W] 157,5		
	Color of the light [K] 4000		
	CRI >80		
	SDCM (LED sources) 3		
	Beam angle [°] (C0-C180) / (C90-C270) - 101,8° / 88,4°		
	Photobiological risk class (IEC/EN RG0 62471)		
	Protection against electric shock		
	Protection degree IP40		
	Voltage 220240 V, 5060 Hz		
	Lifetime of LED sources [h] 100000		
	Lx/By L80/B10		
	Operating temperature range [°C] 5 ÷ 35		
	Driver standard on/off (E)		
	Power factor cos φ >0,95		
	Circuit load capacity 30 (B10), 48 (B16), 43 (C10), 70 (C16	



Maahaniaal data		Assembly	surface mounted on slings
Mechanical data			
		Material	aluminum
Α	l⊷l B	Color	anodised aluminum
		Diffuser	OPTICS (optical system based on lenses)
		Impact resistant	IK04
		Weight [kg]	2,15
		Dimensions [mm]	1425 x 48 x 70
A graph of light			105° 90° 75° 60° 45° 45° 45° 45° 45° 45° 45° 45° 45° 45




Accessories

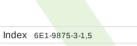
Index 6E1-500KWANK-3 Name SUSPENSION NEW TYPE-A+B 24



- Index 6E1-9875-4-1,5-3X
- Name SUSPENSION NEW TYPE-D LENGHT-1,5 METER WIRE 3X 1-POINT







Name SUSPENSION NEW TYPE-C LENGHT-1,5 METER WITHOUT WIRE 1-POINT



Name SUSPENSION NEW TYPE-E LENGHT-1,5 METER WITHOUT WIRE 1-POINT

Index 19.3272.1205.00

- Index 6E1-500KWB24K-3
 - Name SUSPENSION NEW TYPE-A+E 24 LENGHT 1,5M WIRE 3X SET

