


Product: RUBIN CLEAN NO FRAME LED 6600 SHM E IP65 34 840 / 574X574MM

Index: 19.4069.2421.34



Description

Surface mounted luminary equipped in highly efficient LED panels. Luminary body made from steel sheet, powder coated in white. Its characteristic feature is lack of aluminum frame what allows to exclude the unwished-for contamination in clean rooms. There are no visible elements joining the diffuser and the luminary body. Luminary recommended for: operating and treatment rooms, as well as intensive care units.

Product information

Category	Clean luminaires - surface
Family	RUBIN CLEAN NO FRAME LED
Name	RUBIN CLEAN NO FRAME LED 6600 SHM E IP65 34 840 / 574X574MM
Index	19.4069.2421.34
EAN	5902023896385













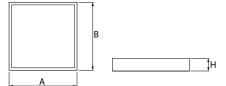


Light and electrical data

Eliculitic of EED socioco [ii]	200000
Lifetime of LED sources [h]	100000
Voltage	220240 V, 5060 Hz
Protection degree	IP65
Protection against electric shock	I
Photobiological risk class (IEC/EN 62471)	RG0
Beam angle [°]	(C0-C180) / (C90-C270) - 109,6° / 109,6°
SDCM (LED sources)	3
CRI	>80
Color of the light [K]	4000
Luminaire's light efficiency [lm/W]	151,6
Power of luminaire [W]	36,6
Luminaire luminous flux [lm]	5547
LED power [W]	32,7
Luminous flux LED [lm]	7013
Light source	LED

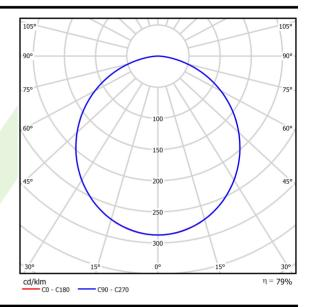


Mechanical data



Assembly	surface mounted on ceiling
Material	steel sheet
Color	RAL 9016 (white)
Diffuser	SHM (hardened mat glass)
Impact resistant	IK08
Weight [kg]	7
Dimensions [mm]	574 x 574 x 69

A graph of light



Accessories

Index 6BZBO60980

Name Handle for pane opening

