

Product: X-LINE PRO COMPACT 8000 MICRO-PRM EDD 04 840 LINE / L-2250MM Index: 19.2118.2543.04



Description

Light fitting made out of aluminium profile. Simple luminaire construction (no mounting plates or LED plates). LEDs in the standard version are mounted by inserting them into the slot in the middle of the profile. Direct (down) light distribution. Available optical systems: PMMA opal diffuser (PLX), microprismatic PMMA (Micro-PRM). The luminaire is available in a line version. Available colors: anodized aluminum, black RAL 9005, white RAL 9016 or any color from the RAL palette on request. Gray, white or black polycarbonate end caps. Plastic (HIPS) or aluminium plate masking the electronics compartment (only in luminaires with direct distribution). Possibility to use an aluminum snap-on aluminum cover and increase the IP rating to IP40. The use of luminaires typically for offices, public utility rooms, communication / common areas in multi-family buildings.

Product information	Category Compact	
	Family X-LINE PRO COMPA	CT LINE
	,	CT 8000 MICRO-PRM EDD 04 840 LINE / L-
	Index 19.2118.2543.04	
Light and electrical data	Light source	LED
	Luminous flux LED [lm]	8916
	LED power [W]	44,4
	Luminaire luminous flux [lm]	6000,5
	Power of luminaire [W]	50,5
	Luminaire's light efficiency [lm/V	V] 118,8
	Color of the light [K]	4000
	CRI	>80
	SDCM (LED sources)	3
	Beam angle [°]	(C0-C180) / (C90-C270) - 79,4° / 87,8
	Photobiological risk class (IEC/E 62471)	N RG0
	Protection against electric shock	K I
	Protection degree	IP40
	Voltage	220240 V, 5060 Hz
	Lifetime of LED sources [h]	90000
	Lx/By	L80/B10
	Operating temperature range [°	C] 5 ÷ 35
	Driver	DIM DALI (EDD)
	Power factor $\cos \phi$	>0,95
	Circuit load capacity	14 (B10), 23 (B16), 22 (C10), 35 (C16)




Mechanical data	[]]н	Assembly	directly mounted to ceiling construction or surface mounted on slings using accessories
A	l+→l B	Material	aluminum
		Color	RAL 9005 (black)
		Diffuser	Micro-PRM (micro-prismatic diffuser PMMA)
		Impact resistant	IK04
		Dimensions [mm]	2250 x 60 x 72
A graph of light			105° 90° 90° 90° 90° 90° 90° 90° 90



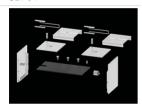
Accessories

Index 6E1-500KW041P-5 Name SUSPENSION NEW TYPE-A 04 LENGHT 1,5M WIRE 5X 1-POINT



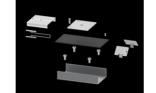


Name X-LINE PRO COMPACT LINE L-DOWN SURFACE FRONT+END SET 04










Index 19.2118.0001.04

Name X-LINE PRO COMPACT LINE L-DOWN FRONT+END SET 04





Name X-LINE PRO COMPACT LINE L-

DOWN MIDDLE SET 04

Index 19.2118.0003.04

