

Product: X-LINE PRO COMPACT 6000 MICRO-PRM E 04 830 LINE / L-1690MM Index: 19.2118.2431.04



Description

Light fitting made out of aluminium profile. Simple luminaire construction (no mounting plates or LED plates). LEDs in the standard version are mounted by inserting them into the slot in the middle of the profile. Direct (down) light distribution. Available optical systems: PMMA opal diffuser (PLX), microprismatic PMMA (Micro-PRM). The luminaire is available in a line version. Available colors: anodized aluminum, black RAL 9005, white RAL 9016 or any color from the RAL palette on request. Gray, white or black polycarbonate end caps. Plastic (HIPS) or aluminium plate masking the electronics compartment (only in luminaires with direct distribution). Possibility to use an aluminum snap-on aluminum cover and increase the IP rating to IP40. The use of luminaires typically for offices, public utility rooms, communication / common areas in multi-family buildings.

| Product information | | Category Compact | | |
|---------------------------|--|---|---|--|
| | | Family X-LINE PRO COMPACT L | INE | |
| | | Name X-LINE PRO COMPACT 6000 MICRO-PRM E 04 830 LINE / L- 1690MM | | |
| | | Index 19.2118.2431.04 | | |
| | | | | |
| Light and electrical data | | Light source | LED | |
| | | Luminous flux LED [lm] | 6420 | |
| | | LED power [W] | 33,3 | |
| | | Luminaire luminous flux [lm] | 4320,7 | |
| | | Power of luminaire [W] | 37,8 | |
| | | Luminaire's light efficiency [lm/W] | 114,3 | |
| | | Color of the light [K] | 3000 | |
| | | CRI | >80 | |
| | | SDCM (LED sources) | 3 | |
| | | Beam angle [°] | (C0-C180) / (C90-C270) - 79,4° / 87,8 | |
| | | Photobiological risk class (IEC/EN 62471) | RG0 | |
| | | Protection against electric shock | I | |
| | | Protection degree | IP40 | |
| | | Voltage | 220240 V, 5060 Hz | |
| | | Lifetime of LED sources [h] | 90000 | |
| | | Lx/By | L80/B10 | |
| | | Operating temperature range [°C] | 5 ÷ 35 | |
| | | Driver | standard on/off (E) | |
| | | Power factor cos φ | >0,95 | |
| | | Circuit load capacity | 25 (B10), 40 (B16), 39 (C10), 62 (C16) | |




| Mechanical data | ⊟tH B | Assembly Material Color Diffuser | directly mounted to ceiling construction or surface mounted on slings using accessories aluminum RAL 9005 (black) Micro-PRM (micro-prismatic diffuser PMMA) |
|------------------|----------|---|---|
| | | Impact resistant Dimensions [mm] | IK04 1690 × 60 × 72 |
| | | נווווון אוטופוושוווע | |
| A graph of light | | | 105° 90° 75° 60° 45° 45° 45° 45° 45° 45° 45° 45° 45° 45 |
| | | | |

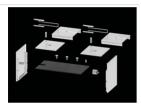


Accessories

Index 6E1-500KW041P-3 Name SUSPENSION NEW TYPE-A 04 LENGHT 1,5M WIRE 3X 1-POINT




- Index 19.2118.0006.04
- Name X-LINE PRO COMPACT LINE L-DOWN SURFACE FRONT+END SET 04









Index 19.2118.0001.04

Name X-LINE PRO COMPACT LINE L-DOWN FRONT+END SET 04



Index 19.2118.0003.04

