

## Product: X-LINE PRO COMPACT 4000 PLX EDD 04 840 LINE / L-1128MM Index: 19.2118.1343.04

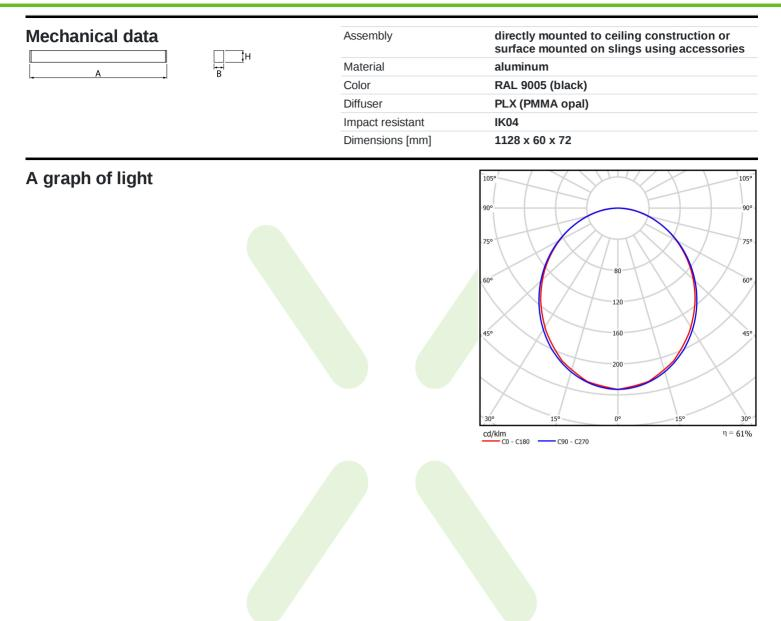


## Description

Light fitting made out of aluminium profile. Simple luminaire construction (no mounting plates or LED plates). LEDs in the standard version are mounted by inserting them into the slot in the middle of the profile. Direct (down) light distribution. Available optical systems: PMMA opal diffuser (PLX), microprismatic PMMA (Micro-PRM). The luminaire is available in a line version. Available colors: anodized aluminum, black RAL 9005, white RAL 9016 or any color from the RAL palette on request. Gray, white or black polycarbonate end caps. Plastic (HIPS) or aluminium plate masking the electronics compartment (only in luminaires with direct distribution). Possibility to use an aluminum snap-on aluminum cover and increase the IP rating to IP40. The use of luminaires typically for offices, public utility rooms, communication / common areas in multi-family buildings.

Product information	Category Compact	
	Family X-LINE PRO COMPACT LINE	
	Name X-LINE PRO COMPACT 4000 PLX EDD 04 840 LINE / L-1128MM	
	Index 19.2118.1343.04	
		ndoor
Light and electrical data	Light source LED	
	Luminous flux LED [lm] 4458	
	LED power [W] 22,2	
	Luminaire luminous flux [lm] 2723,8	
	Power of luminaire [W] 25,2	
	Luminaire's light efficiency [lm/W] 108,1	
	Color of the light [K] 4000	
	CRI >80	
	SDCM (LED sources) 3	
	Beam angle [°] (C0-C180) / (C90-C270) - 10 104,8°	13,4° /
	Photobiological risk class (IEC/EN <b>RG0</b> 62471)	
	Protection against electric shock	
	Protection degree IP40	
	Voltage 220240 V, 5060 Hz	
	Lifetime of LED sources [h] 90000	
	Lx/By <b>L80/B10</b>	
	Operating temperature range [°C] 5 ÷ 35	
	Driver DIM DALI (EDD)	
	Power factor cos φ >0,95	
	Circuit load capacity <b>17 (B10), 28 (B16), 26 (C10)</b>	), 41 (C16)








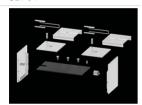
## Accessories

## Index 6E1-500KW041P-5 Name SUSPENSION NEW TYPE-A 04 LENGHT 1,5M WIRE 5X 1-POINT



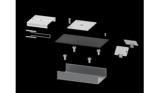


Name X-LINE PRO COMPACT LINE L-DOWN SURFACE FRONT+END SET 04










Index 19.2118.0001.04

Name X-LINE PRO COMPACT LINE L-DOWN FRONT+END SET 04





Name X-LINE PRO COMPACT LINE L-

DOWN MIDDLE SET 04

Index 19.2118.0003.04

