


Product: PLAFOND SQUARE LED 2500 PC E IP54 840 EDSE24/WH/4000 Index: 19.3093.0005.34



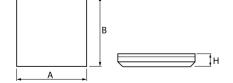
Description

Surface mounted or wall luminary equipped in highly efficient LED panels. Luminary body and diffuser made from IK10 impact resistant material.

Product information				
	Ca	ategory Su	Surface mounted luminaires	
	Fa	amily PL	PLAFOND SQUARE LED	
	Na	lame PL	PLAFOND SQUARE LED 2500 PC E IP54 840 EDSE24/WH/4000	
	In	ndex 19.	19.3093.0005.34	
			$\overbrace{LED} \textcircled{\begin{tabular}{c}{l}} \hline \square \\ \blacksquare \\$	
Light and electrical data		ight source	e LED	
-	Lt	uminous flux	flux LED [lm] 3044	
	LE	ED nower IW	- [W] 26	

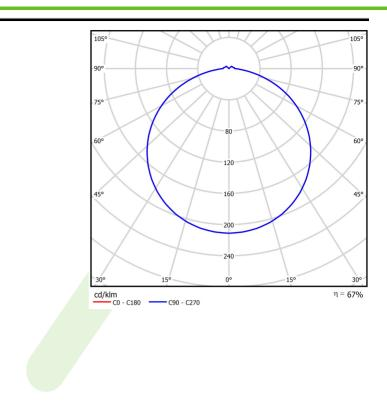
26
2052
28
73,3
4000
>80
3
(C0-C180) / (C90-C270) - 118,2° / 118,2°
II
IP54
220240 V, 5060 Hz
54000
L90
0 ÷ 40
standard on/off (E)

Mechanical data



Assembly	surface mounted on ceiling or on wall
Material	polycarbonate
Color	white
Diffuser	PC (opalescent polycarbonate)
Impact resistant	IK10
Dimensions [mm]	280 x 280 x 63

A graph of light





Luminous flux tolerance +/- 10%. Power tolerance +/- 10%. Technical data may be changed. Photos of the luminaires may differ from reality. Date of last update: 23-12-2022